

#### **CBWM Workshop**

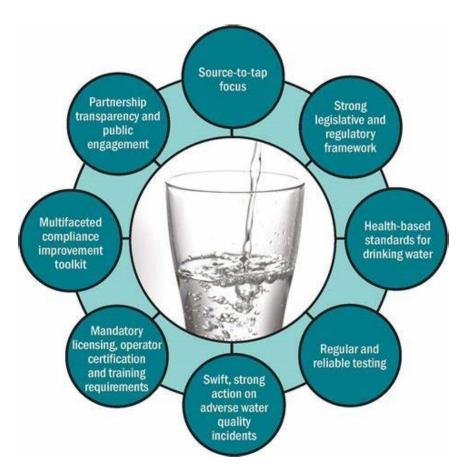
**CBWM Workshop** 

November 22, 2023

John Vandenberg, Regulatory Compliance Coordinator

# **Multi-Barrier Approach**

- What is the multi-barrier approach?
- How do operators support this approach?
- What are the points in the process that implement this approach?
  - SWPP
  - CT monitoring
  - UV monitoring
  - pH monitoring
  - Filter monitoring



- Lead monitoring program
  - Annual between May 01 and September 30
  - Residential sampling
    - RDT
    - Sequential
  - Number of samples dependent on population served by the PWS
  - MAC 5ug/l
- Corrosion monitoring
  - Quarterly sampling
  - Conductivity and alkalinity used to assess corrosivity
  - Protect infrastructure and plumbing

- Disinfection By-Products
  - Quarterly sampling
  - Formed by reaction with chlorine and organic material
  - THMs and HAAs
  - MAC-THM-0.1 mg/l HAA-0.08 mg/l
  - Locational Running Annual Average (LRAA)
- Manganese
  - Quarterly sampling
  - MAC-0.12 mg/l AO<u><</u>0.02 mg/l

### **Chain of Custody**

Records information about the sampling event and tracks the samples movement

- Sample location and identifier
- Sample date and time
- Field Measurements
- Comments/Notes
- Administrative information
- Sample receiver and sample condition/temperature

Fredericte: 921 College Hill Rd., Production NIE EBB 627       1: 600.452.0121       P: 600.452.0121	rp	C Sample Submission Form Chain of Custody Record - SS01.13										Shaded Areas for Laboratory Use Only Submission #:			
Report To Customer         Bill To Customer (if different)         Project/Submission Information         Routine:           Company:         Company:         Stel Location:         Uartee by analysis           Address:         Project/Submission Information         Varies by analysis           Address:         Project/Submission Information         Varies by analysis           Address:         Project/Submission Date:         24 Hours         24 Hours         48 Hours           Contact:         Contact:         Sampled by (print):         3 Days         4 Days           Telephone:         Fax:         Purchase Order #:         (on tuse ASAP):         Specific Date Required           E-mail:         RPC Quotation #:         Contact **         Other Analyses Comments         Specific Date Required           Matrix         Sample Identification         Date/Time         1         11         1V         V           Matrix         Sample Identification         Date/Time         1	-											Turnaround Time			
Company:       Company:       Site Location:       Image: Site L	Report To	Custome	r	Bill To Customer (if different)			ct/Sul	bmiss	ion In	forma					
Submission Date:         2 4 Hours         3 Pape in this is ample to the Analysis Required (Description)         P Colstation #           I <thi< th=""> <thi< td="" th<=""><td colspan="3"></td><td colspan="3">Company:</td><td></td><td></td><td></td><td></td><td colspan="4"></td></thi<></thi<>				Company:											
Contact:       Contact:       Sampled by (print):       Image: Sample by (prin):       Image: Sample by (print):       Image:				Address:			t Num	ber:			Rush (surcharge applies):				
Telephone:       Fax:       Sample's Initial's:       Specific Date Required (on our sea ASAP):         E-mail:       E-mail:       RPC Quotation S:       Other Analyses/Comments         Matrix       Sample Identification       Date/Time       I       III       IV       V       Specific Date Required (on our sea ASAP):         Matrix       Sample Identification       Date/Time       I       III       IV       V       Specific Date Required (on our sea ASAP):         Matrix       Sample Identification       Date/Time       I       III       IV       V       V       Special Instructions/Hazards         Matrix       Sample Identification       Date/Time       III       III       III       V       V       V         Matrix       Sample Identification       Date/Time       III       III       V       V       V       V         III       III       IIII       IIII       IIIIIIIIIIIIIIIIIIIIIIIIIIIIIIIIIIII							ission l	Date:			24 Hours 48 Hours				
Fax:       Pax:       Purchase Order #:       (do not use ASAP):         E-mail:       E-mail:       RPC Quotation #:       (do not use ASAP):         LIMS #:       Sample       Client       Sample       Analysis Required       Other Analyses/Comments         Sample Identification       Date/Time       I       II       III       V       V         Analysis Required       Date/Time       I       II       III       V       V         Image: Imag															
E-mail:       E-mail:       RPC Quotation #:       Other Analyses/Comments         LIMS #:       Sample       Client       Sample       Analysis Required       Other Analyses/Comments         Matrix       Sample Identification       Date/Time       I       II       IV       V       Special Instructions/Hazards         Matrix       Sample Identification       I       II       III       V       V       Special Instructions/Hazards         Matrix       Sample Identification       I       I       II       V       V       Special Instructions/Hazards         Image:				Telephone:											
LIMS #.       Sample Matrix       Client Sample Identification       Sample Date/Time       Analysis Required       Other Analyses/Comments Special Instructions/Hazards         Image: Sample Matrix       Sample Identification       Image: Special Instructions/Hazards       Special Instructions/Hazards         Image: Special Instructions/Hazards       Image: Special Instructions/Hazards       Special Instructions/Hazards         Image: Special Instructions/Hazards       Image: Special Instructions/Hazards       Image: Special Instructions/Hazards         Image: Special Instructions/Hazards       Image: Special Instructions/Hazards       Image: Special Instructions/Hazards         Image: Special Instructions/Hazards       Image: Special Instructions/Hazards       Image: Special Instructions/Hazards         Image: Special Instructions/Hazards       Image: Special Instructions/Hazards       Image: Special Instructions/Hazards         Image: Special Instruction       Image: Special Instructions/Hazards       Image: Special Instructions/Hazards         Image: Special Instruction       Image: Special Instructions/Hazards       Image: Special Instructions/Hazards         Image: Special Instruction       Image: Special Instruction       Image: Special Instruction/Hazards         Image: Special Instruction       Image: Special Instruction       Image: Special Instruction         Image: Special Instruction       Image: Special Instruction       Image: Special Inst											(do not use ASAP):				
Links #       Sample Identification       Date/Time       I       II       III       IV       V       Special Instructions/Hazards         Image:	E-mail:														
$ \begin{array}{ c c c c } \hline \begin{tabular}{ c c c } \hline \begin{tabular}{ c c c } \hline \begin{tabular}{ c c c c c c c } \hline \begin{tabular}{ c c c c c c c } \hline \begin{tabular}{ c c c c c c c c } \hline \begin{tabular}{ c c c c c c c c c c c c c c c c c c c$	LIMS #:														
I       Image: Semiple		Matrix	Sample K	Jenundation	Daterrine	<u> </u>			1.	Ť					
I       Image: Semiple															
I       Image: Semiple															
I       Image: Semiple															
I       Image: Semiple															
I       Image: Semiple															
I       Image: Semiple															
I       Image: Semiple															
I       Image: Semiple															
I       Image: Semiple															
II       III       Sample Containers       Hold Time         III       III       Sample Containers       Hold Time         III       Sample Temperature       Temperature =°C         IV       III       Comments:       Comments:         V       III       Comments:       Comments:         V       III       IIII       IIIIIIIIIIIIIIIIIIIIIIIIIIIIIIIIIIII			Analysis Required (I	Description)						mple Rece	iving Checklist				
III       IIII       IIII       IIII       IIII       IIII       IIII       IIIII       IIIIII       IIIIIIIIIIIIIIIIIIIIIIIIIIIIIIIIIIII	1														
IV     IV     Instrumentation       V     Instrumentation     Instrumentation       For more information view RPC's Laboratory Reference Guide at www.rpc.ca/english/pdf/LabRefGuideENLpdf.     Instrumentation       Label samples carefully and complete all parts of the form.     Instrumentation       (1) Relinquished by:     Date:     (1) Received by:       (1) Relinquished by:     Time:     Company:       (2) Relinquished by:     Date:     (2) Received by:															
V     Image: Company:									rature	Tempe	erature = °C				
For more information view RPC's Laboratory Reference Guide at www.rpc.ca/english/pdf/LabRefGuideEN.pdf.         Chain of Custor         Chain of Custor         (1) Relinquished by:       Date:         Cimpany:       Date:         (2) Relinquished by:       Date:       Oate:       Oate:         (2) Relinquished by:       Date:       (2) Received by:       Date:							Com	ments:							
Label samples carefully and complete all parts of the form.         Chain of Custody         (1) Relinquished by:       Date:       Date:       Date:         (2) Relinquished by:       Date:       Date:       Date:         (2) Relinquished by:       Date:       Date:       Date:						-									
Chain of Custory           (1) Relinquished by:         Date:         Date:           Company:         Time:         Company:         Time:           (2) Relinquished by:         Date:         Date:					llsh/pdl/LabRe/GuideEN.pd	w.									
(1) Relinquished by:         Date:         Date:           Company:         Time:         Company:         Time:           (2) Relinquished by:         Date:         Date:	Laber sample	a careitwy a	na complete all parts of the fo	Ann.	Chain of Cus	stody		-		-					
Company:         Time:         Company:         Time:           (2) Relinquished by:         Date:         (2) Received by:         Date:												Date:			
(2) Relinquished by: Date: (2) Received by: Date:															
							-	har							
tine company.								Jy.							
	company.			1 = 11.0.1		o on high	<i></i>								

Original: File Copy

Yellow: Customer Copy

Page \_\_\_\_\_ of \_\_\_\_\_

RPC's Standard Terms & Conditions can be reviewed at www.rpc.ca/english/clients.html.

2			u	IB USE ONLY - PLACE STICK				
	-		u	IB USE ONLY - PLACE STICK				
2			u	B USE ONLY - PLACE STROU				
	1				LAB-USE ONLY - PLACE STICKER HERE			
	1							
	+							
				Rush Confirmation #:	5			
otia								
14 15 16 17 1		<i>a</i> . <i>c</i>						
			Ŧ	August Ferra	resund Tim			
		8	9	Surchan	nges apply			
		E Fa		8	- 1			
				2 Day	C 1			
		INNU	N N	G ∐ 40xy S Date 77	۲.			
		00 50 8	0 40 8	9 Required:	uments			
		$\square$	Т	Residual:	Turt			
			T	Residual:	Turt			
			T	Residual:	Turt			
				Residual:	Turt			
				Residual:	Turb			
				Residual:	Turt			
	$\downarrow \downarrow$		4	Residual:	Turi			
$\rightarrow$	$\downarrow \downarrow$	$\square$	4	Residual:	Turb			
	$\square$							
			_					
				MERS SURMITED	Image: Second condition of the			

#### **Sample Bottles**

**Microbiological** 

**Bottle Types/Preservatives:** 

• 500ml acid-washed PE with sodium thiosulphate

Sample Collection:

• Follow SOP

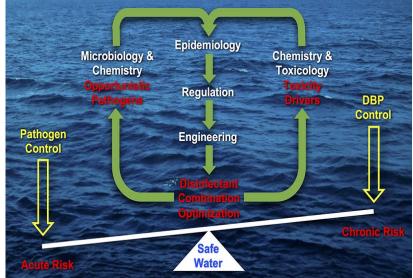
#### Sample Storage:

Samples should be kept cold (less than 10'C – ideally at 4'C) during collection/storage and while shipping to the laboratory. Do not allow samples to freeze. Hold for 24 hours

### **Sample Bottles**

#### **DBPs**

#### **Bottle Types/Preservatives:**



HAAs: 2 x 40ml clear glass vials (green tops) with 4mg Ammonia Chloride (NH4CL) per vial. Vials come pre-charged with the preservative.

THMs: 2 x 40ml amber glass vials with 2mg Sodium Thiosulphate per vial. Vials come pre-charged with the preservative.

#### Sample Collection:

Sample bottles for both HAAs and THMs should be filled to the top with no headspace or air bubbles taking care not to overflow and lose the pre-charged preservatives out of the bottles.

#### Sample Storage:

Samples should be kept cold (less than 10'C – ideally at 4'C) during collection/storage and while shipping to the laboratory. Do not allow samples to freeze.

#### Holding time:

14 days for both HAAs and THMs from time of sampling until analysis at the laboratory.

Bottles with preservatives, reactants, etc must not be overfilled and provide air space where required. Always fill to the fill-line.



# **SOPs and supporting documents**

#### SOPs

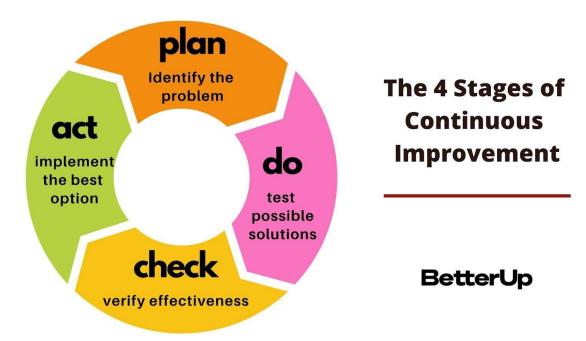
- SOP-S-2 WEEKLY COMPLIANCE SAMPLING
- SOP-C-1 HACH DR900 CALIBRATION CHLORINE RESIDUAL
- SOP-C-2 HACH 2100Q CALIBRATION TURBIDITY
- SOP-C-3 HACH PH POCKET PRO+ MULTI 2 CALIBRATION PH
- SOP-S-6 OUT-OF-RANGE DISTRIBUTION RESULTS
- SOP-S-3 QUARTERLY COMPLIANCE SAMPLING



# **SOPs and supporting documents**


#### SOPs

- Continually in development and review
- System/process-specific SOPs
- OMS SOPs
- Compliance SOPs



# Log Sheets/Books and Supporting Documents

- Facility System Compliance Document
- Sampling Checklist
- Calibration and Validation Logs
  - Turbidimeter
  - Colourimeter
  - pH Probe
  - Various instruments, sensors and machinery in the plants
- Field Log Books
- Facility Log Books
- Annual Sampling Plans and Calendars



## Wela'lin!



### Woliwon!

John Vandenberg John.vandenberg@afnwa.ca www.afnwa.ca